
## Knife gate valve D2G







Data is only for informational purpose. All specifications are subject to change without notice.


#### Knife gate valve D2G

Stafsjö's knife gate valve D2G is a bi-directional tight valve with full bore. The valve is equipped with two hard chromed gates that works towards each other in the bore, which gives an extremely fast operation. This shut-off performance along with its flow characteristics makes it suitable for contaminated media or reject handling. The valve should be mounted only in a vertical pipe line.

D2G has a valve body in stainless steel with unique gliding supports located between the gates and valve body in order to minimize the friction. The gates are always supplied in hard chromed stainless steel to increase the wear resistance and to extended the service life. The valve comes with the retainer ring system on both sides of the gate, which makes it independent of pressure direction and very easy to maintain. The gland boxes are equipped with Stafsjö's box packing TwinPack<sup>™</sup>, to secure that no media reaches surrounding environment.

The top work consist of aluminium beams and stainless steel tie rods, which gives good corrosion resistance and a stable operation. The D2G valve comes with two double-acting pneumatic cylinders and quick exhaust valves as standard. There are several accessories available to choose from in our standard collection.

The D2G valve is designed, manufactured, inspected and tested according to the European Pressure Equipment Directive (PED 97/ 23/EC) category I and II module A1. The valve is CE marked when it is applicable.





# Reliable shut-off on reject and contaminated media

Full bore, bi-directional tight and two gates working in the bore prevent blockages that easily can occur on tough applications with reject and contaminated media.



# Extremely fast manouvring time with low energy consumption

Two gates and two double-acting pneumatic cylinders with quick exhaust valves, makes the valve extremely fast to open/ close. Internal gliding supports makes it easy to operate and lowers the energy consumption.



# A precise gate guidance extend the service life

A solid top works, a robust gland box system, internal guiding supports guarantee a straight gate guidance that gives a reliable operation and an extended service life.

## Design data

Sizes	Flange drilling	Face-to-face dimension	Pressure tests
DN 100 - DN 600	EN 1092 PN 10 JIS B 2238 10K ASME/ANSI B16.5 and B16.47 Class 150, series A	Stafsjö manufacturing standard	Pressure tests are performed with water at 20° C according to EN 12266-1:2012. Pressure for shell test: 1,5 times maximum allowable working pressure for open valve. Seat tightness test is not performed due to the two piece gate construction.

Maximum working pressure body at 20°C		Maximum differential pressure at 20°C	
DN	bar	DN	bar
100 - 400	10	100 - 400	6
500 - 600	6	500 - 600	4

# **Basic equipment**

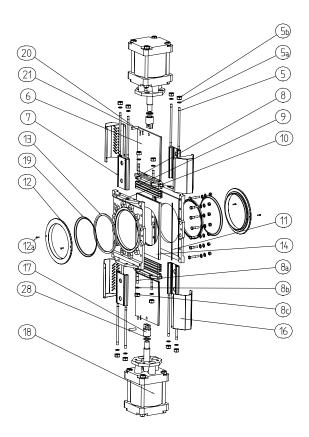
A. Valve Body			
Material	Code	Туре	Maximum temperature °C
Stainless steel	(E)	EN 1.4408	400
B. Gates			
Material	Туре	Surface treatment	
Stainless steel	EN 1.4404/AISI 316L	Hard chromed	
C. Retainer rings			
Material	Туре		
Stainless steel	EN 1.4408		
D. Seats			
Material	Code	Maximum temperature °C	
PTFE with o-ring Nitril	(P)	100	
PTFE with o-ring Viton	(PV)	180	
E. Box packings			
Material	Code	Maximum temperature °C	
TwinPack™	(TY)	260	

## Actuators

Double-acting pneumatic cylinder				
DN valve	Size AC/EC	Force at 5 bar (kN)	Each D2G is equipped with two double-acting pneumatic cylinders (AC/EC) and these are	
100 - 125	AC100	3,5	equipped with quick exhaust valves as standard. The table on the left gives recommended cy- linder sizes at normal operation with 5 bar air pressure. For other operating conditions, please	
150 - 200	AC160	9,0	contact Stafsjö or your local representative for advice.	
250 - 350	AC200	14,1	The actuators are described in detail in separate data sheets. For actuators classified	
400 - 600	AC250	22,1	according to ATEX, please contact Stafsjö or your local representative.	

#### Part list

Pos	Detail	Material (Type)
5	Tie rod	Stainless steel (EN 1.4301)
5a	Washer	Stainless steel (A2), zinc coated
5b	Nut	Stainless steel (A2), zinc coated
6	Gate	See equipment B
7	Beam	Aluminium (EN AW-6063-T6)
8	Gland	Stainless steel (EN 1.4408)
8a	Stud bolt	Stainless steel (A2), zinc coated
8b	Washer	Stainless steel (A2), zinc coated
8c	Nut	Stainless steel (A2), zinc coated
<b>9</b> <sup>1)</sup>	Box packing	See equipment E
10	Valve body	See equipment A
11	Body gasket	PTFE
12	Retainer ring	See equipment C
12a	Locking screw	Stainless steel (A2)
<b>13</b> <sup>1)</sup>	Seat	See equipment D
<b>14</b> <sup>1)</sup>	Gliding support set	POM-C
16	Gate guard	Stainless steel (EN 1.4301)
17	Gate clevis	Stainless steel (EN 1.4305)
18	Cylinder	See data sheet
19	O-ring	See equipment D
20	Clevis pin	Stainless steel (EN 1.4305)
21	Split pin	Stainless steel (EN 1.4436)
28	Locking nut	Stainless steel (EN 1.4305)
1) Dece	mmandad anara narta	



<sup>1)</sup> Recommended spare parts

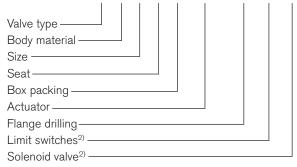
## Specify the Stafsjö valve

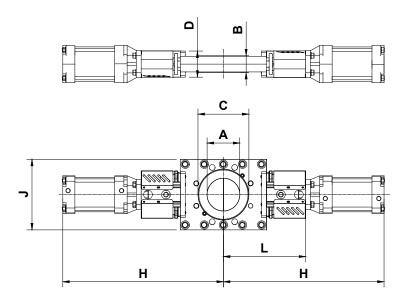
Stafsjö's valves are modular designed and they can easily be customized with materials, actuators and accessories according to specific process requirements. Below are examples of how you can specify your Stafsjö valve.

Further information is available on www.stafsjo.com.

2) All electronics must be specified in detail

#### D2G-E-300-P-TY-AC200-PN10-ILS-SV






#### **Main dimensions**

Dimension	s (mm)						
DN	А	В	С	D	Н	J	L
100	100	52	153	80	472	208	266
125	125	56	187	80	509	241	291
150	150	56	212	80	587	266	319
200	200	60	268	145	705	333	411
250	250	68	322	145	829	389	468
300	300	78	372	145	918	451	532
350	350	78	415	178	1025	505	609
400	400	89	481	178	1219	571	666
500	500	114	586	260	1465	679	801
600	600	114	685	260	1577	790	924

Main dimensions are only for information. Contact Stafsjö for certified drawings.

#### Further information is available on www.stafsjo.com



## Globally active. Locally represented.

AFRICA South Africa: Valve & Automation (Pty) Ltd, ASIA China: EBRO ARMATUREN (BEJJING) CO., LTD, India: Ebro Armaturen India Pvt. Ltd, Indonesia: Contromatic Prima Mandiri PT, Japan: SKC Co. Ltd, Malaysia: Precision Control SdnBnd, Philippines: EBRO ARMATUREN (PHILIPPINES) INC., Thailand: EBRO VALVES (Trading) Co. Ltd, Vietnam: EBRO VALVES (Thailand) Co., Ltd, AUS-TRALIA/OCEANIA Australia: EBRO ARMATUREN Pacific PTY. LTD, New Zeeland: HJAsmuss&Co.Ltd EUROPE Austria: EBRO ARMATUREN Gebr. Bröer GmbH, Belgium: V.C.T. - Valve & Connector Technology n.v., Denmark: Valtor Industri A/S, Finland: Tecalemit Flow Oy, France: EBRO ARMATUREN, Germany: EBRO ARMATUREN Gebr. Bröer GmbH, Great Britain: EBRO Valves Ltd, Hungary: EBRO ARMATUREN Gebr. Bröer GmbH, Great Britain: EBRO Valves Ltd, Hungary: EBRO ARMATUREN Gebr. Bröer GmbH, Great Britain: EBRO Valves Ltd, Hungary: EBRO ARMATUREN Gebr. Bröer GmbH, Great Britain: EBRO Valves Ltd, Hungary: EBRO ARMATUREN Gebr. Bröer GmbH, Great Britain: EBRO Valves Ltd, Hungary: EBRO ARMATUREN Gebr. Bröer GmbH, Great Britain: EBRO Valves Ltd, Hungary: EBRO ARMATUREN Gebr. Bröer GmbH, Great Britain: EBRO Valves Ltd, Hungary: EBRO ARMATUREN GmbH, Portugal: AxFlow Comércio de Aquipamentos LDA, Russia: LesBumMash Ltd, Roitech and Sevkom, Spain: EBRO ARMATUREN GmbH, Portugal: AxFlow Comércio de Aquipamentos LDA, Russia: LesBumMash Ltd, Roitech and Sevkom, Spain: EBRO ARMATUREN ESPAÑA, SL., Switzerland: EBRO Armaturen Est. & Co. KG, Sweden: Stafsjö Valves AB and Ahlsell Sverige AB, Turkey: EBRO ARMATUREN Otomasyon Sistemleri San ve Tic Ltd. Sti, Ukraine: EBRO ARMATUREN GmbH, Greanada: Armour Valve Ltd, USA: EBRO ARMATUREN USA Inc. SOUTH AMERICA Argentina: ESCO ARGENTINA SA, Brazil: ELAN Equipamentos Industriais LTDA, Chile: Ebro Stafsjö Valves Chile Ltd For other countries, please contact us directly.



Stafsjö Valves AB SE-618 95 Stavsjö, Sweden Phone: +46 11 39 31 00 Fax: +46 11 39 30 67 info@stafsjo.se www.stafsjo.com